


Manufacturers of Professional Audio-Visual Products

720 Middle Ground Blvd. Newport News, VA 23606 (757) 873-6602 – (800) 227-6602 – (757) 873-0212 FAX

"Alpine XL" Motorized Projection Screen

Product Description

The BEI Alpine XL is designed for displaying high resolution images, via front projection, produced by high output DLP, LCD & DLA video/data projectors. The Alpine XL is motorized and is designed for ceiling recess mounted installation.



Features & Benefits

- 5 year warranty.
- Built-in Low Voltage Control
- Viewing area up to 150" diagonal.
- Easily reverse-rolled in the field.
- Viewing surface is seamless.
- Viewing surface is matte white with a gain of 1.3.
- Viewing surface substrate is 100% opaque.
- Viewing surface is fire retardant.
- Black masking borders are standard.
- Housing is extruded aluminum and is suitable for air plenum installation.
- Housing has an integrated perimeter flange for ceiling tiles.
- Housing has a white textured finish.
- Light weight & easy to install.
- UL listed motor-in-roller.
- Control options include contact closure, RS232, IR remote and Ethernet.

For a Sales Representative in your area, or for more information, be sure to visit us on the web at:

www.beiautomation.com

Download Information Available:

Brochure

Installation Instructions

CSI Specifications

CAD Drawings

Mechanical Specifications

Projection Surface: Matte white vinyl coated polyester weave; fire retardency NFPA 701

small scale

Projection surface reflectivity: Gain of 1.3 measured on axis

Viewing Angle: 50 degrees

Projection surface rate of travel: 5 inches per second

Roller tube: Extruded aluminum, 6063 alloy, 3.25" diameter

Fabric weight: 24 ounces per square yard

Housing construction: Extruded aluminum, 6063 alloy, air plenum rated

Housing finish: Electro-statically applied polyester

Housing service access: Removable bottom panel entire housing length, extruded aluminum,

6063 alloy

Housing size: Height = $6^{\prime\prime}$, Width = $7-1/4^{\prime\prime}$,

Length = Fabric width + 12-1/2 (14" flange to flange)

Electrical Specifications

Motor Type: Brushless asynchronous AC, instant reversing

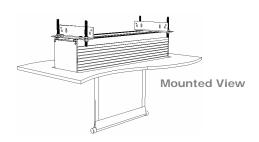
Power requirement: 120 volt 60 hz 1 amp

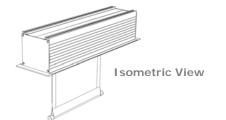
Bearing type: Permanently lubricated bronze

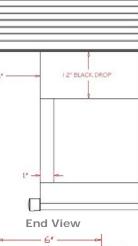
Gear reduction: Three stage planetary w/electromagnetic disc brake

Limit switches: Electronically set Rotational speed: 38 revolutions per minute

Nominal torque: 52 in – lbs Approvals: UL and CSA

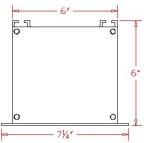






Front View

HOUSING LENGTH IS EQUAL TO VIEWING AREA WIDTH PLUS 1.2 1/2*



Alpine XL – Common Sizes

PART #	ASPECT RATIO	VIEWING AREA	DIAGONAL	SHIP WEIGHT
13.060.060	SQUARE (1:1)	60"w x 60"h	85″	63 lbs.
13.072.072	SQUARE (1:1)	72"w x 72"h	102″	72 lbs.
13.084.084	SQUARE (1:1)	84"w x 84"w	119″	81 lbs.
13.096.096	SQUARE (1:1)	96"w x 96"h	136″	90 lbs.
13.108.108	SQUARE (1:1)	108"w x 108"h	153″	99 lbs.
13.120.120	SQUARE (1:1)	120"w x 120"h	170″	108 lbs.
13.060.048	5:4 (1.25:1)	60"w x 48"h	77"	63 lbs.
13.068.054	5:4 (1.25:1)	68"w x 54"h	87"	72 lbs.
13.075.060	5:4 (1.25:1)	75"w x 60"h	96"	72 lbs.
13.083.066	5:4 (1.25:1)	83"w x 66"h	106″	81 lbs.
13.090.072	5:4 (1.25:1)	90"w x 72"h	115″	81 lbs.
13.098.078	5:4 (1.25:1)	98"w x 78"h	125″	90 lbs.
13.105.084	5:4 (1.25:1)	105"w x 84"h	134"	99 lbs.
13.113.090	5:4 (1.25:1)	113"w x 90"h	144"	99 lbs.
13.120.096	5:4 (1.25:4)	120"w x 96"h	154″	108 lbs.
13.064.048	4:3 (1.33:1)	64"w x 48"h	80"	63 lbs.
13.072.054	4:3 (1.33:1)	72"w x 54"h	90"	72 lbs.
13.080.060	4:3 (1.33:1)	80"w x 60"h	100"	81 lbs.
13.088.066	4:3 (1.33:1)	88"w x 66"h	110″	81 lbs.
13.096.072	4:3 (1.33:1)	96"w x 72"h	120″	90 lbs.
13.104.078	4:3 (1.33:1)	104"w x 78"h	130″	99 lbs.
13.112.084	4:3 (1.33:1)	112"w x 84"h	140″	99 lbs.
13.120.090	4:3 (1.33:1)	120"w x 90"h	150″	108 lbs.
13.086.048	16:9 (1.77:1)	86"w x 48"h	98"	81 lbs.
13.096.054	16:9 (1.77:1)	96"w x 54"h	110″	90 lbs.
13.107.060	16:9 (1.77:1)	107"w x 60"h	123″	99 lbs.
13.120.067	16:9 (1.77:1)	120"w x 67"h	137″	108 lbs.
09.123.000	EXTRA DROP	Per Square Foot		_